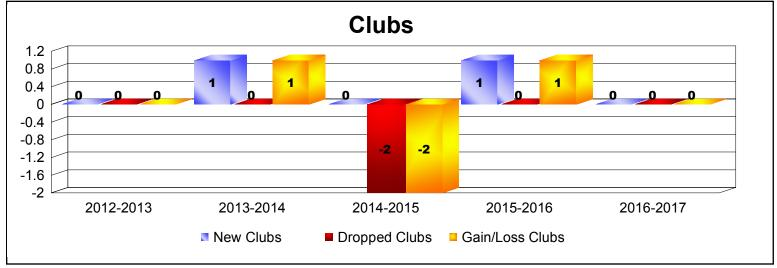
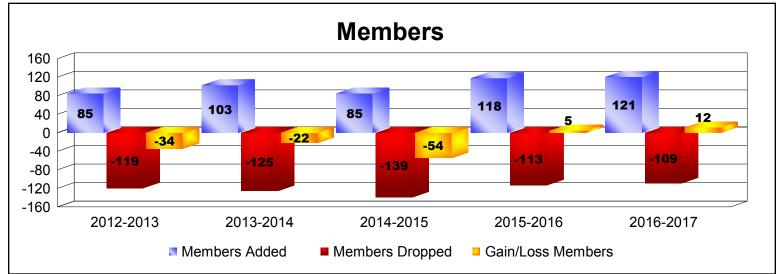
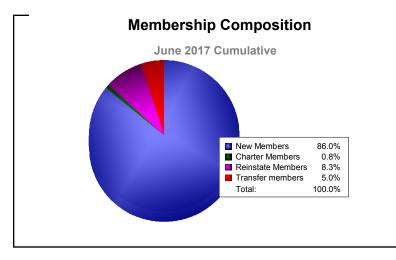
District 20 Y2

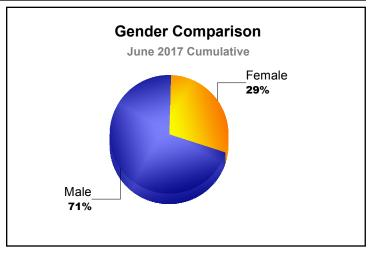
As of June 2017 Cumulative

Year	New Clubs	Dropped Clubs	Gain/ Loss Clubs	New Members	Charter Members	Reinstate Members	Transfer Members	Total Member Added	Total Members Dropped	Gain/ Loss Members
2012-2013	0	0	0	72	0	9	4	85	-119	-34
2013-2014	1	0	1	72	21	7	3	103	-125	-22
2014-2015	0	-2	-2	56	3	22	4	85	-139	-54
2015-2016	1	0	1	67	23	20	8	118	-113	5
2016-2017	0	0	0	104	1	10	6	121	-109	12
Average	0	0	0	74	10	14	5	102	-121	-19









MBR0065 Page 1 of 1 7/21/2017 12:52:43PM